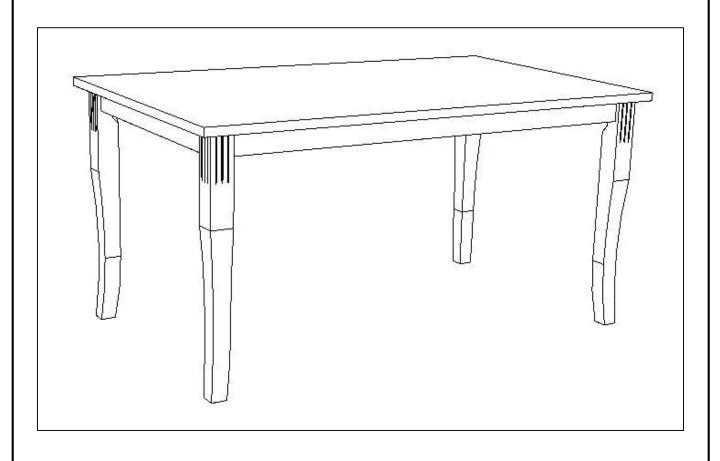

Julian Bowen Limited

Davenport Dining Table

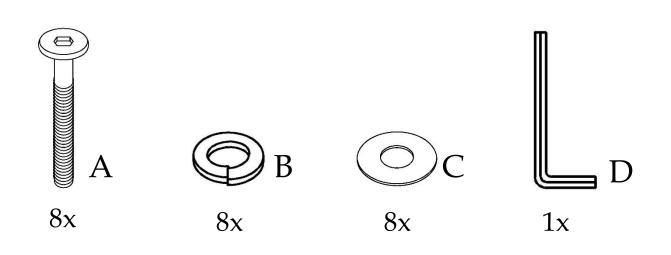
Assembly Instructions



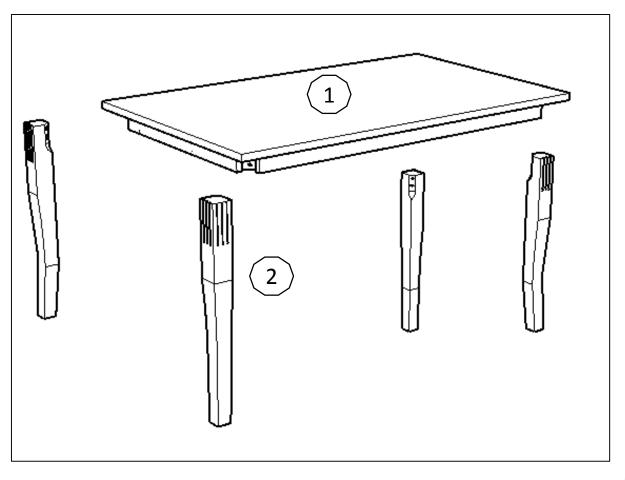
VERSION: 150617



HARDWARE



PARTS



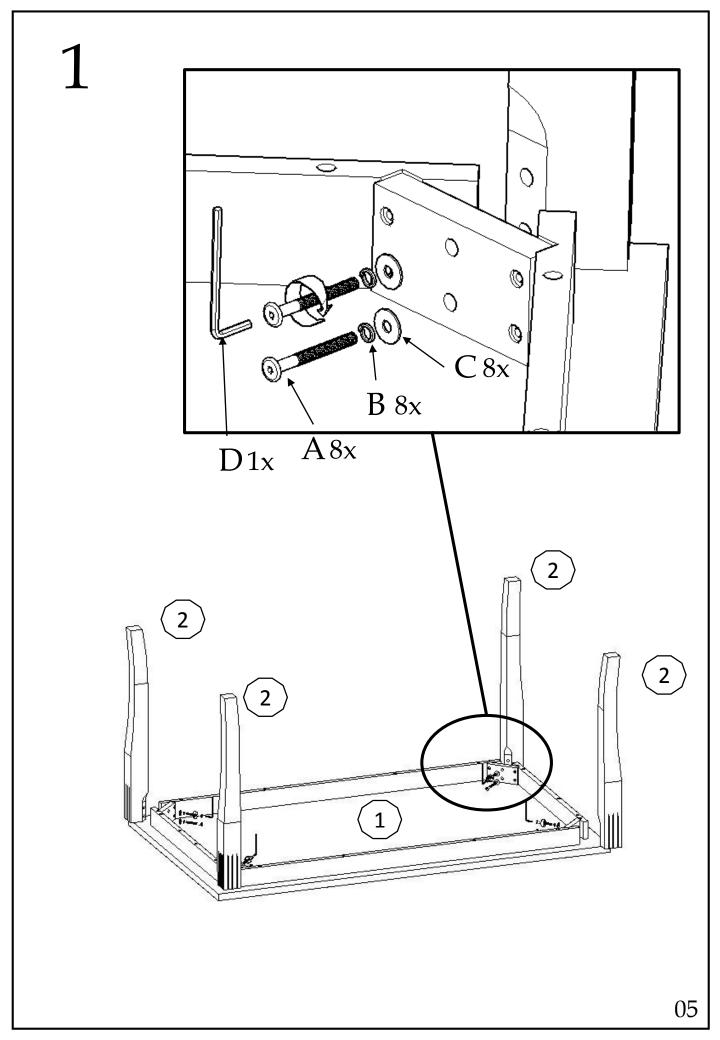
Safety Advice

Please take the time to carefully read through the whole of these instructions before you commence. Keep these instructions for future reference. Unpack, inspect and check of all of the contents. Please dispose of all packaging safely. Small component parts could choke a child if swallowed. We strongly recommend that you keep children well away from the work area. It would be sensible to lay a sheet or blankets on the floor where you intend to work to avoid scratching this products and to protect your floor. This product is heavy. Take extreme care when lifting to

avoid personal injury or damage to the product. Assemble the products as close to its intended final

position in the room a possible.

HANDY HINT: If you keep the hardware in a bowl during assembly you will be less likely to lose them.



General Care

Wipe clean with a slightly damp soft cloth. Avoid the use of all household cleaners and abrasives. When moving your furniture, carefully lift into place. Never drag or push the pieces across the floor as this will cause damage to the joints and could result in failure to the product that will invalidate the warranty.

Recommendations

Periodical re-tightening of fixings.

Warning

This unit is heavy. Please use an assistant when lifting

<u>Notes</u>

We've tried to make this piece of furniture as easy to assembly as possible.

In unlikely event that you have problems putting it together or have damaged or missing pieces, please contact our customer services on 01623727374

Julian Bowen Limited Bentick House, Park Lane Business Park, Kirkby-in-Ashfield, Notts, NG17 9LE www.Julian-bowen.co.uk